Hampshire County

99 Industrial Drive, Suite 2 Northampton, MA 01060-2326 Phone: 413-584-9100 Fax: 413-587-9396

Board Members

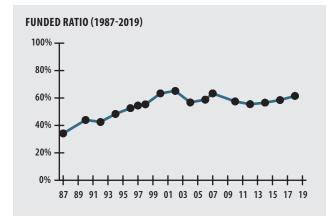
Patrick Brock*, Jane Wolfe, Joseph Wilhelm, Elizabeth Sugrue, Joyce Karpinski *indicates Chairperson

Board Administrator

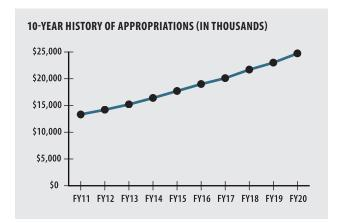
Mary Baronas

Board Meeting

Generally the second Wednesday of the month at 9:00 am



INVESTMENT RETURN (2015-2019, 5 YEAR AND 35 YEAR AVERAGES) 20% 15% 10% 5% 0% -5% 15 18 19 15-19 85-19 16 17

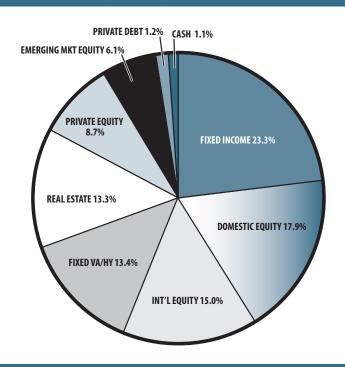


INVESTMENT RETURN HISTORY		
35 years 2019 8.35%	34 years 2018 8.11%	33 years 2017 8.44%
10 years 2019 8.41%	10 years 2018 8.71%	10 years 2017 6.05%
5 years 2019 7.69%	5 years 2018 5.53%	5 years 2017 8.43%

ACTUARIAL

► Funded Ratio		61.5%
▶ Date of Last Valuation		1/1/18
► Actuary		KMS
Assumed Rate of Return		7.45%
▶ Funding Schedule		4.0% Increasing Phase-In
Year Fully Funded		2033
Unfunded Liability		\$194.0 M
► Total Pension Appropriation (Fiscal 2020)		\$24.7 M
	ACTIVE	RETIRED
Number of Members	1,912	1,284
► Total Payroll/Benefit	\$84.2 M	\$27.2 M
Average Salary/Benefit	\$44,000	\$21,200
► Average Age	48	72
Average Service	11.4 years	NA

ASSET ALLOCATION (12/31/19)



EARNED INCOME OF DISABILITY RETIREES (2018)

73
32
1
\$9,373.00

▶ 2019 Return	16.88%
▶ 2019 Market Value	\$358.4 M
▶ 2015-2019 (Annualized)	7.69%
▶ 1985-2019 (Annualized)	8.35%